

- COTTON
- COCUDAKL
- KAPAS
- COTWASOIL

Kedia Stock & Commodities Research Pvt. Ltd.





Cotton Complex

Commodity	Expiry	Open	High	Low	Close	% Change
COTTONCANDY	31-Mar-25	53700.00	53700.00	53700.00	53700.00	-0.24
COCUDAKL	20-Feb-25	2,697.00	2,700.00	2,670.00	2,678.00	-0.48
COCUDAKL	20-Mar-25	2,725.00	2,729.00	2,697.00	2,706.00	-0.55
		`\	1 4			
KAPAS	30-Apr-25	1,466.00	1,469.00	1,465.00	1,468.00	-0.17
COTWASOIL	20-Feb-25	1,235.00	1,235.00	1,235.00	1,235.00	1.18

International Rates

Commodity	Price	Open	High	Low	% Chg
US COTTON	66.41	66.02	66.43	66.02	0.57
ZCE COTTON	13595.00	13605.00	13625.00	13555.00	0.00
ZCE COTTON YARN	18575.00	18575.00	18575.00	18575.00	0.00

Cottoncandy fell by 0.24% to ₹53,700, pressured by increased crop projections by the Cotton Association of India (CAI) and the USDA's WASDE report, which forecast higher global production and ending stocks for 2024-25. CAI raised India's cotton production estimates by 2 lakh bales to 304.25 lakh bales, mainly due to a 6 lakh bales increase in Telangana's output. Meanwhile, North India's production is expected to decline by 3.5 lakh bales, while cotton arrivals in Punjab, Haryana, and Rajasthan are down 43% year-on-year, causing supply concerns. Global factors also weighed on sentiment, with Brazil's 2024-25 cotton forecast revised down to 3.79 million tonnes due to lower acreage in Mato Grosso. The USDA projects global production to increase by 1.2 million bales to 117.4 million bales, driven by higher production in India and Argentina. However, strong demand from South Indian garment industries and export orders is limiting the downside. India's cotton consumption for 2024-25 has been revised up by 2 lakh bales to 315 lakh bales, reflecting strong demand from textile industries. As of January 22, cumulative market arrivals stood at over 156 lakh bales, surpassing half of the estimated crop size. In Rajkot's spot market, cotton prices declined 0.18% to ₹25,224.9 per bale. Technically, the market is under fresh selling, with open interest rising 0.39% to 260 contracts. Support is seen at ₹53,700, with a further test possible at the same level, while resistance is at ₹53,700, and a breakout could push prices towards ₹53,700.

Disclaimer: https://tinyurl.com/KediaDisclaimer

kediaadvisory.com











Commodity	Location	Price	% Chg
29 mm Cotton	राजकोट	25,224.90	-0.18
29 mm Cotton	कादी	25,194.05	-0.08

Open Interest Snapshot

Commodity	Expiry	% Change	% Oi Change	Oi Status
COTTONCANDY	31-Mar-25	-0.24	0.39	Fresh Selling

Technical Chart



BUY COTTONCANDY MAR @ 53600 SL 53300 TGT 53900-54200. MCX

Trading Levels


Commodity	Expiry	Close	R2	R1	PP	\$1	\$2
COTTONCANDY	31-Mar-25	53700.00	53700.00	53700.00	53700.00	53700.00	53700.00

Disclaimer: https://tinyurl.com/KediaDisclaimer

kediaadvisory.com











Commodity	Location	Price	% Chg
Cotton Seed Oilcake	आकोला	2,739.35	0.09
Cotton Seed Oilcake	कादी	2,705.15	-0.35

Open Interest Snapshot

Commodity	Expiry	% Change	% Oi Change	Oi Status
COCUDAKL	20-Feb-25	-0.48	-3.40	Long Liquidation
COCUDAKL	20-Mar-25	-0.55	3.03	Fresh Selling

Technical Chart



BUY COCUDAKL FEB @ 2660 SL 2620 TGT 2700-2730. NCDEX

Trading Levels


Commodity	Expiry	Close	R2	R1	PP	\$1	\$2
COCUDAKL	20-Feb-25	2,678.00	2713.00	2683.00	2683.00	2666.00	2653.00
COCUDAKL	20-Mar-25	2,706.00	2743.00	2711.00	2711.00	2693.00	2679.00

Disclaimer: https://tinyurl.com/KediaDisclaimer













Commodity	Location	Price	% Chg
Kapas	राजकोट	1,394.85	-0.42
Kapas	कादी	1,401.55	-0.46

Open Interest Snapshot

Commodity	Expiry	% Change	% Oi Change	Oi Status
KAPAS	30-Apr-25	-0.17	-2.62	Long Liquidation

Technical Chart



BUY KAPAS APR @ 1465 SL 1455 TGT 1480-1490. NCDEX

Trading Levels

Commodity	Expiry	Close	R2	R1	PP	\$1	S2
KAPAS	30-Apr-25	1,468.00	1471.00	1469.00	1467.00	1465.00	1463.00

Disclaimer: https://tinyurl.com/KediaDisclaimer

in @kediaadvisory









Commodity	Location	Price	% Chg	
Cotton Wash Oil - Kadi	कादी	1,221.80	0.3	

Open Interest Snapshot

Commodity	Expiry	% Change	% Oi Change	Oi Status
COTWASOIL	20-Feb-25	1.18	-8.33	Short Covering

Technical Chart



SELL COTWASOIL FEB @ 1240 SL 1250 TGT 1230-1220. NCDEX

Trading Levels

Commodity	Expiry	Close	R2	R1	PP	S 1	\$2
COTWASOIL	20-Feb-25	1,235.00	1235.00	1235.00	1235.00	1235.00	1235.00


Disclaimer: https://tinyurl.com/KediaDisclaimer

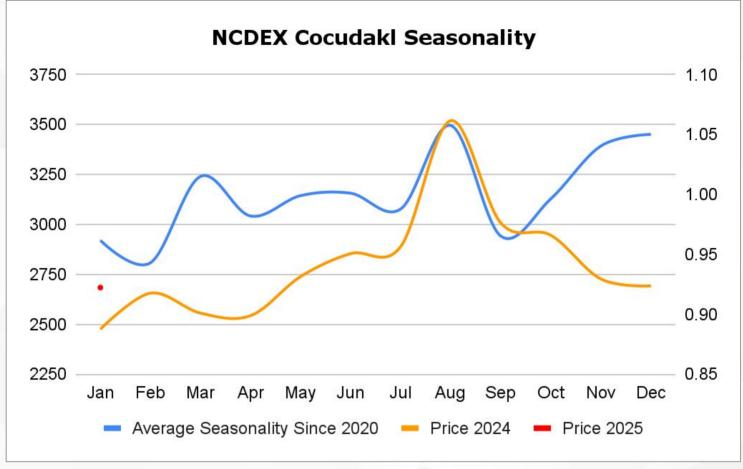
visory

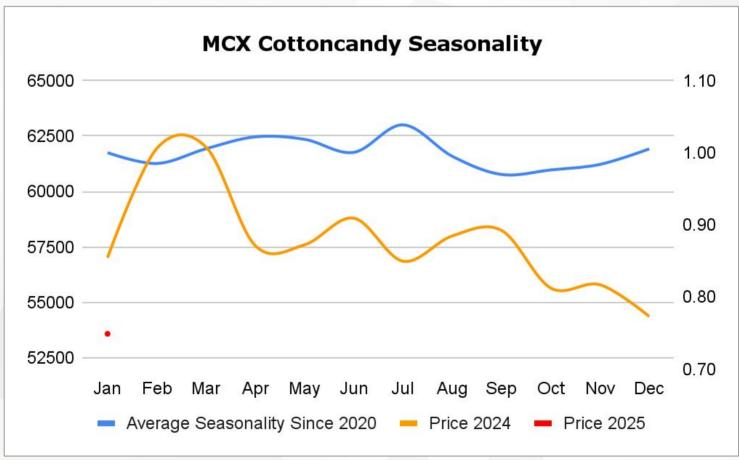
/kediaadvisory













Disclaimer: https://tinyurl.com/KediaDisclaimer











This Report is prepared and distributed by Kedia Stocks & Commodities Research Pvt Ltd. Our SEBI REGISTRATION NUMBER - INH000006156. for information purposes only. The recommendations, if any, made herein are expressions of views and/or opinions and should not be deemed or construed to be neither advice for the purpose of purchase or sale through KSCRPL nor any solicitation or offering of any investment /trading opportunity. These information/opinions/ views are not meant to serve as a professional investment guide for the readers. No action is solicited based upon the information provided herein. Recipients of this Report should rely on information/data arising out of their own investigations. Readers are advised to seek independent professional advice and arrive at an informed trading/investment decision before executing any trades or making any investments. This Report has been prepared on the basis of publicly available information, internally developed data and other sources believed by KSCRPL to be reliable. KSCRPL or its directors, employees, affiliates or representatives do not assume any responsibility for or warrant the accuracy, completeness, adequacy and reliability of such information/opinions/ views. While due care has been taken to ensure that the disclosures and opinions given are fair and reasonable, none of the directors, employees, affiliates or representatives of KSCRPL shall be liable for any direct, indirect, special, incidental, consequential, punitive or exemplary damages, including lost profits arising in any way whatsoever from the information/opinions/views contained in this Report. The possession, circulation and/or distribution of this Report may be restricted or regulated in certain jurisdictions by appropriate laws. No action has been or will be taken by KSCRPL in any jurisdiction (other than India), where any action for such purpose (s) is required. Accordingly, this Report shall not be possessed, circulated and/ or distributed in any such country or jurisdiction unless such action is in compliance with all applicable laws and regulations of such country or jurisdiction. KSCRPL requires such a recipient to inform himself about and to observe any restrictions at his own expense, without any liability to KSCRPL. Any dispute arising out of this Report shall be subject to the exclusive jurisdiction of the Courts in India.



KEDIA STOCKS & COMMODITIES RESEARCH PVT LTD

Mumbai, India

SEBI REGISTRATION NUMBER - INHO00006156

For more details, please contact: +91 93234 06035 / 96195 51022

Email: info@kediaadvisory.com

Regd.Off.: 1, 2, 3 & 4, 1st Floor, Tulip Bldg, Flower Valley Complex, Khadakpada Circle, Kalyan-(W), Mumbai-421301